BLACKMER PARTS LIST

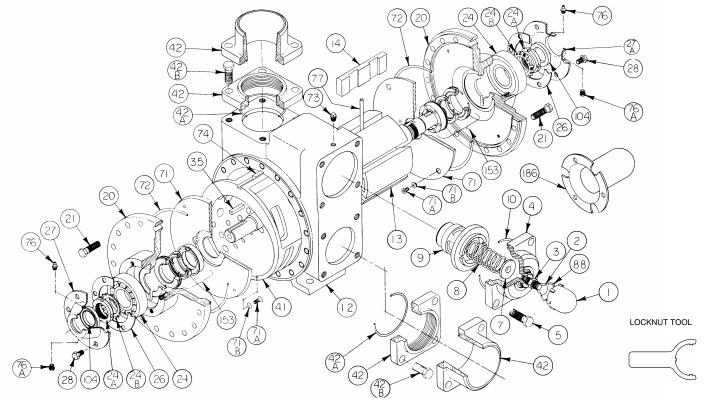
PUMP MODELS: LGLD4A, LGL4A, LGL4, LGLD4

See Instructions 501-E00_Oct07 for Installation, Operation and Maintenance Apr 2008: Discontinued Models, Parts Availability may be limited.

962007 PARTS LIST 501-E01_08Mar

Section 501

Effective Mar 2008
Replaces May 2003



Ref. No.	Description	Parts Per Pump	Part No.	Ref. No.	Description	Parts Per Pump	Part No.
1	Cap - Relief Valve (R/V)	1	413952	41	Liner	1	² 182000
2	Adjusting Screw - R/V	1	NOTE 3	42	Flange - 3" NPT	1 - 2	652012
3	Locknut - Adjusting Screw	1	NOTE 3		Flange - 3" Weld		652007
4	Cover - R/V	1	412001		Flange - 4" Weld		652005
5	Capscrew - R/V Cover	4	920663	42A	O-Ring - NPT, Weld Flange	2	¹ 701937
7	Spring Guide - R/V	1	426355	42B	Capscrew - NPT Flange	8	920663
8	Spring - R/V	1	NOTE 3		Capscrew - Weld Flange		920640
9	Valve - R/V	1	452001	71	Disc	2	¹ 062039
10	O-Ring - R/V Cover	1	¹ 701946	71A	Machine Screw - Disc	8	² 920015
12	Casing	1	NOTE 3	71B*	Lockwasher - Machine Screw	8	² 909634
13	Rotor & Shaft Asy, Dbl. End - LGLD4(A)	1	^{2, 5} 262041	72	O-Ring - Head	2	¹ 702039
	Rotor & Shaft Asy, Sgl. End - LGL4(A)		262023	73	Gage Plug	2	908198
	(Both Include Ref. No. 24A & 24B)			74	Key - Liner	1	² 182040
14	Vane - Duravane (Std.)	6	¹ 092019	76	Grease Fitting	2	317815
20	Head	2	⁵ 032041	76A	Grease Relief Fitting	2	701992
21	Capscrews - Head	28-36	920532	77	Push Rod set – includes 3 composite	1	^{1, 5} 122010
24	Ball Bearing	2	¹ 903172		& 3 metal pushrods		
24A	Locknut – Bearing	2	² 903541	88	O-Ring - R/V Cap	1	¹ 701926
24B	Lockwasher – Bearing	2	¹ 903542	104	Grease Seal – LGLD4(A)	2	¹ 331908
26	Gasket - Bearing Cover	2	¹ 385125		Grease Seal – LGL4(A)	1	
27	Bearing Cover – LGLD4(A)	2	041815	186	Shaft Protector – LGLD4(A) Only	1	341801
	Bearing Cover – Inboard, LGL4(A)	1			Tool - Locknut		903092
27A	Bearing Cover – Outboard, LGL4(A)	1	041817		Kit - Maintenance		⁵ 898922
28	Capscrews - Bearing Cover	12	920286		Kit – Rebuild – LGLD4(A) only		⁵ 899022
35	Key - Shaft	1	¹ 909183				

¹ Included in Maintenance Kit and Rebuild Kit ² Included in Rebuild Kit only Note 3 – See Table on other side for proper parts. ⁵ See Note 5 on other side Keep this parts list with Installation, Operation & Maintenance Instructions.

MECHANICAL SEAL - STANDARD

WILDITANICAL GEAL - GTANDAND				
Ref. No.	Part Name	Parts Per Pump	Part No.	
153	Mechanical Seal Assembly	2	¹ 332050	
153A	Stationary Seat (Hardened Steel)	2	**	
153B	Seal Face (Carbon)	2	**	
153C	Jacket Assembly	2	**	
153D	O-Ring - Stationary (Buna-N)	2	701934	
153E	O-Ring - Rotating (Buna-N)	2	711912	

¹ Included in Maintenance Kit and Rebuild Kit

Note 5 Some replacement parts will differ from those originally supplied:

Dbl. Ended rotor/shaft (13): new 262041 rotor/shaft with 122009 composite pushrods.

New 232041 R/S may be used in older pumps IF 122009 composite pushrods are also installed.

Pushrods: Pushrod set PN 122010 includes both composite & metal styles for use regardless of the rotor/shaft installed.

122009 composite pushrods (3/8" dia.) must be used with the new 262041 double ended shaft

122005 metal pushrods (1/4" dia.) must be used with the original double ended rotor/shaft and all single ended shafts.

Maintenance Kits include both composite and metal pushrods allowing them to be used in all pumps.

Rebuild Kits include the new 262041 R/S and 122009 composite pushrods and may be used all Dbl. Ended pumps.

Heads (20): new 032041 heads use 14 capscrews instead of 18.

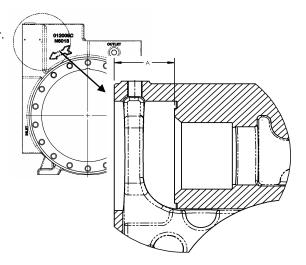
New 032041 heads may be used on existing pumps, although only 14 capscrews will be used.

Use Dimension 'A' as shown in the drawing to determine the pump model number. The pump model number will also be shown on the nameplate.

Model	Dim 'A'		
LGLD4A, LGL4A	2.19 in.	5.56 cm.	
LGLD4. LGL4	1.75 in.	4.45 cm.	

Use the table below to determine the proper parts for each model.

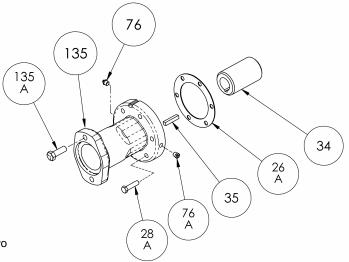
Ref. No	Part Name	Parts Per	LGLD4A, LGL4A	Discontinued LGLD4, LGL4	
		Pump	Part No.	Part No.	
2	Adjusting Screw - R/V	1	436310	436307	
3	Locknut - Adjusting Screw	1	432039	436355	
8	Spring - R/V	1	472039	476305	
12	Casing	1	012009	012000	



HYDRAULIC MOTOR ADAPTER PARTS

REF. NO.	PART NAME	PARTS PER PUMP	PART NO.	
See Below	Hydraulic Motor Adapter Kit	See Below	892037	
26A	Gasket – Hydraulic Motor Adapter	1	381817	
28A	Capscrew – Hydraulic Motor Adapter / Head	6	920369	
34	Coupling w/ Setscrew – 1.25" straight key hyd. motor shaft	1	906970	
35	Key – Coupling	1	909184	
76	Grease Fitting	1	317815	
76A	Grease Relief Fitting	1	701992	
135	Hydraulic Motor Adapter – SAE A Flange	1	041829	
135A	Capscrew – Adapter / Motor	2	920510	

Hydraulic Motor Adapter Kits shipped prior to Spring 2002 were a two piece design – refer to page 206-C00.





^{**} NOTE: Mechanical Seal Ref. No. 153 is only sold as a complete assembly. Ref. Nos. 153A, 153B & 153C are not available as separate replacement parts.